






Rooms full of life.



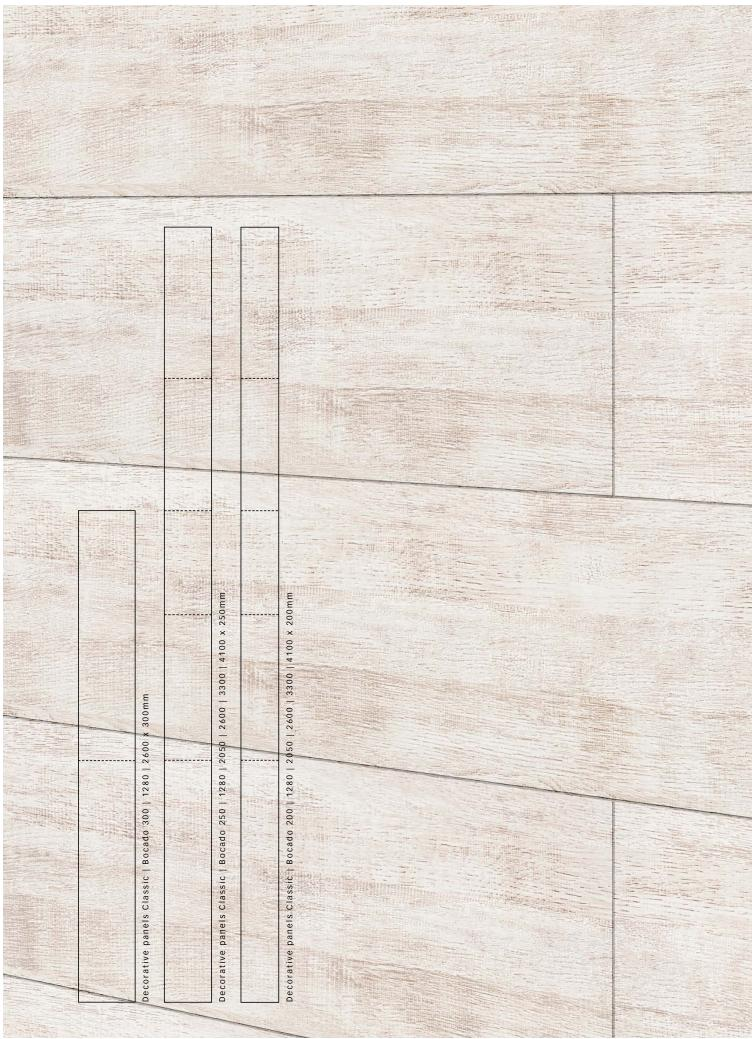





### Panels: inspired interior design for walls and ceilings

Panels are home classics that constantly reinvent themselves. Panels accentuate your very personal lifestyle as perfect interior design always includes the walls and ceilings. They are extremely versatile and can highlight individual parts of walls and ceilings or large areas. They help hide anything you don't want to show with renovations and loft conversions. For example, wonky walls. Or masonry cracks that are often harmless but not very pleasing to the eye. Mood lighting is also not a problem with panels. And to top everything off, cleaning is also not a problem with easy to clean and wipeable surfaces. Making walls and ceilings real eye-catchers with a great comfort factor.





### **Decorative panels** Classic Bocado





### How to make rooms more expressive.

Boredom is a thing of the past, today's all about variety! A decorative panel adds an attractive quality to any room. Give it a try: Classic decorative panels from MEISTER are an excellent alternative to classic wallpaper.

As they ensure a perfect visual appearance, keep the heat in the room with appropriate insulation and contribute to design with their clear lines. And they can do even more: Classic panels can be superbly combined with the right lighting and the technology and cables can be made invisible in no time at all.



### **Decorative panels** Classic Bocado: Simply perfect!



#### Simply practical

MEISTER Classic decorative panels are approved for installation in humid rooms (not in areas directly exposed to splashing water). That means you can install them in bathrooms as well as in kitchen diners. Thanks to the high quality of materials and careful workmanship, all Classic decorative panels are suitable for use with recessed lights. Make sure you use lights with the MM approval mark!



#### Simply select

All 14 decors are available in three different widths (20, 25, 30cm) and different lengths: from 1.28m to 4.10m.





#### S Ot pa int ca

#### Simply easy to fit

Obviously, many things are easier in twos than on your own. But you can install MEISTER Classic panels in the widths 25 and 30cm without any additional support thanks to the practical 1-person installation aid. This innovative principle makes the work considerably easier and can be conveniently carried out by just one person: the panel can be quickly and securely fixed into the right position thanks to a click mechanism that prevents it from sliding out of the tongue. It is still possible to move it lengthways though. From a panel length of 3.30 metres we recommend installation by two people.



#### Simply mounted

Classic panels in the widths 25 and 30 cm can be easily and directly fixed to the wall using the "No. 20" special screw (Classic panels in 25 cm width can also be fixed to the ceiling in this way) thanks to the extended groove. No profile clamps are required for fixing.

The ceiling edging can simply be pushed on using practical fixing clips that are screwed onto the panel. The advantage: they can simply be removed for any renovation work such as painting or wallpapering!



#### No. 20 special screw

The collectionc Bocado 300 and Bocado 250 can be easily and directly fixed to the wall using the "No. 20" special screw thanks to the extended groove. No profile clamps are required for fixing.



#### **Fixing clips**

The ceiling edging can simply be pushed on using practical fixing clips that are screwed onto the panel. The advantage: they can simply be removed for any renovation work such as painting or wallpapering!

				E E
				4450   4750   5200 x 150mm
		е Е	× 200mm	_
	00 × 250mm 00 × 197mm	0   3300   4100	0   3300   4100	0   3300   3700
SYSTEM PANELS NOVA   SP 400   2600 x 300mm SYSTEM PANELS NOVA   SP 400   2600 x 300mm SYSTEM PANELS NOVA   SP 300   840 x 80   100   120mm	REAL WOOD PANELS MADERA   EP 250   1250   2600 x 250mm	DECORATIVE PANELS TERRA   DP 250   1280   2600   3300   4100 x 250m	DECORATIVE PANELS TERRA   DP 200   1280   2050   2600   3300   4100 x 200m	DECORATIVE PANELS TERRA   DP 150   2200   2600   2900   3300   3700   4100
SYSTEM PANELS NOVA   SP 400   2600 x 300mm	ERA   EP 250   1 ERA   EP 200   1	A   DP 250   12	8A   DP 200   12	XA   DP 150   22
SYSTEM PANELS NOVA   SP 400	D PANELS MADE	A PANELS TERR	VE PANELS TERF	/E PANELS TERF
S Y S T E M P A	REAL WOO	DECORATIV	DECORATIV	DECORATI

In l

## Panels Premium

walls and ceilings in their most beautiful form



## Welcome to the third dimension

There's no question: Inspired living does not stop with the floor design and selection of furniture. It also takes walls and ceilings into account. There are so many possibilities for giving rooms their very own personal touch. For example, our high-quality Premium panels.







System panels Nova | SP 300 | Steel metallic 4078 | Imitation

### **System panels** Nova: Walls with that special something.

#### Always with a well thought-out system.

MEISTER system panels bring style to your everyday life. The "Nova" collection's elegant surfaces and effective structures make walls an exceptional part of your home. And what an effect! Cool metallic, harmonious wood decor or modern design concrete look: the selection is great and leaves (almost) nothing to be desired. By the way, the Nova panels can also be used in bathrooms as they are suitable for humid rooms.











And the best thing is: all "SP 400" Nova versions can be cleverly expanded by comprehensive accessories, e.g. clothes hooks or kitchen utensils, shelves and flexible lights.



### **Real wood panels** Madera: for seamless walls and ceilings

When walls and ceilings merge together to make a home things get very cosy. Panelled sloping ceilings create islands of visual peace and give the room structure. The »Madera « panel collection with its previous real wood veneers add a very special touch of extra elegance and comfort. »Madera « also supports modern, relaxed interior design as partial cladding on the wall.

And it's really practical into the bargain: a special UV acrylic varnish seal ensures it is easy to maintain. The real wood panels are also heat-resistant for all recessed lights carrying the MM approval mark.







# **Decorative panels** Terra: terrifically transformable

Decor panels suit any room and enhance its appearance. For example, the multimedia wall is turned into a stylish private cinema, the boring corridor becomes the first eye-catcher when you enter the house. Even the bathroom benefits, as all the "Terra" collection decorative panels are suitable for humid rooms. Thanks to the high-quality "Terragen" base board combined with the water-resistant and steamproof "Terracell" surface. The Terra decorative panels have another great bonus: thanks to its special construction, it prevents mould from forming and is therefore perfectly equipped for use in bathrooms!






-

## When the floor goes up the walls

One thing is clear: an elegant wood surface lasts longer than any wallpaper and is a quantum leap in exclusive living. Whether it's full-surface wall cladding or a specially accentuated area, as a continuation to the flooring or a separate design statement: wood on walls influences a room's atmosphere, sound and the lighting effect in a unique way.







## Creative wall design with wood flooring

Is it still the floor? Or already the wall? Borders merge into one when MEISTER takes the flooring up the wall. How does it work? Amazingly simply! A simple system of metal rails and fixing clips ensures that the floor also cuts a fine figure on the wall. Real life in the third dimension.

You can make your walls more beautiful with all the Longlife parquet collections of 13 mm thickness. Lindura wood flooring can also be fixed to the wall really easily.



23



## And there was light!

Subtle design, impressive effect and the perfect addition to all MEISTER panels: combine your wall or ceiling cladding with high-quality LED or halogen lights from our range!



Low-voltage downlight-Quadro | 35 watt 110° rotatable for perfect alignment on the panel | set of 2



Low-voltage downlight | 35 watt 15° pivotable | set of 2



Low-voltage downlight-Quadro | 20 watt 15° pivotable and 50° rotatable | set of 3 or 6



Low-voltage downlight | 20 watt 15° pivotable | set of 3 or 6

This light is suitable for bulbs in energy classes:



This light is sold with an energy class C bulb.



Low-voltage LED-downlight Big Shot-Quadro | 7.5 watt | set of 2



Low-voltage LED-downlight Big Shot | 7.5 watt | set of 2



Low-voltage LED-downlight Shot-Quadro | 3.4 watt | set of 4

This light includes fitted LED bulbs.




The bulbs in the light cannot be replaced.

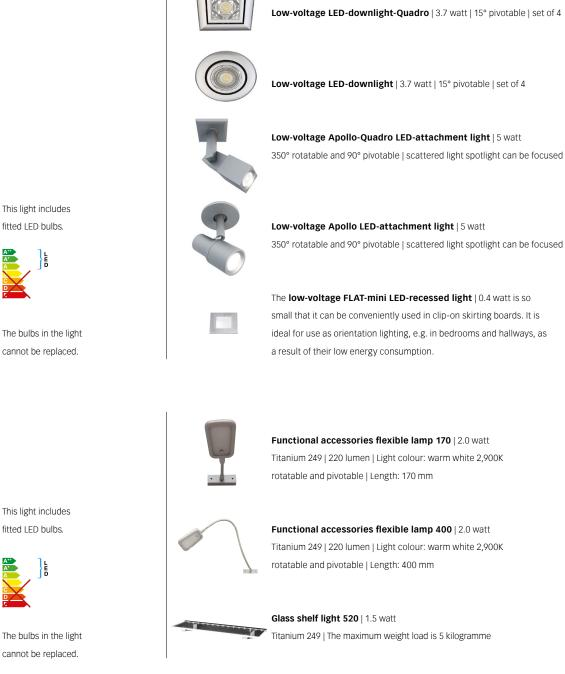


Low-voltage LED-downlight Shot | 3.4 watt | set of 4

25



All low-voltage FLAT LED-recessed lights are ideal for use as orientation lighting, e.g. in bedrooms and hallways, as a result of their low energy consumption.



Further information on the MEISTER lighting programme: www.meister.com



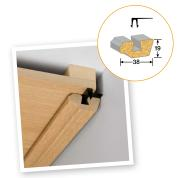
The bulbs in the light cannot be replaced.

## Perfect accessories for the perfect finish!

Installing panels from MEISTER is a simple matter. To make sure that your corners, ends and transitions are all perfect, MEISTER offers the perfect accessory programme – from cover mouldings to corner mouldings.



Further information on the MEISTER accessories: **www.meister.com** 



Ceiling edging Ceiling edging guarantees clean edging for walls and ceilings.



Rounded ceiling edging Rounded ceiling edging is modern design ceiling edging.





Square shaped ceiling edging As a result of its linear shape, the square shaped ceiling edging is very modern.



#### Border moulding

The border moulding's shape and dimensions are like that of a small hinged moulding strip. It covers butt joints that run between different materials (panels, borders, etc.) on the same level.



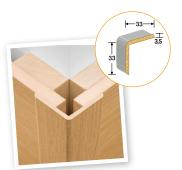




#### Scotia moulding

Sootia moulding can be used in a variety of ways, e.g. as a corner connection with panelling and as a skirting board.

45



#### Corner moulding

Corner mouldings are the ideal corner connections for 90° outer corners. They ean be attached in combination with wood panelling or inserted in the groove.



#### Angled cover moulding

Cover moulding The cover moulding is the perfect finish for many areas in interior design, e.g. stairwells, halfheight panelling, door cladding, roof windows and the sides of ceiling panelling, which are not laid wall-to-wall.

### Panels

Panels Classic	29
System panels Nova	32
Real wood panels Madera	36
Decorative panels Terra	39

AL

#### Panels Classic

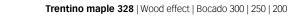
High-gloss white 4084 | Decor | Bocado 300 | 250 | 200


Classic-Weiß DF 387 | Wood effect | Bocado 300 | 250 | 200

Plain white gloss DF 324 | Decor | Bocado 300 | 250 | 200

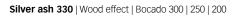
Silver stripe 4021 | Decor | Bocado 300 | 250 | 200

Fineline white 4029 | Decor | Bocado 300 | 250 | 200





Whiteline 4074 | Decor | Bocado 300 | 250 | 200



29

#### Panels Classic



Light pine 4093 | Wood effect | Bocado 300 | 250 | 200



White vintage oak 4075 | Wood effect | Bocado 300 | 250 | 200



Pure beech 4094 | Wood effect | Bocado 300 | 250 | 200



Opaque white oak 4069 | Wood effect | Bocado 300 | 250 | 200



Light maple 4003 | Wood effect | Bocado 300 | 250 | 200



Concrete 4045 | Imitation | Bocado 300 | 250 | 200

31

#### Panels Classic

Bocado 250		
Tongue-and-groove panel with invisible-joint look		
1-person installation system		
With milled, finished head		
Covered with decorative film		
MDF base board E1		
Suitable for humid rooms		
Fixing without profile clamps possible using the MEISTER special screws no. 20		
Thickness: 12mm		
Width: 250mm		
Lengths: 1280   2050   2600   3300   4100mm		

#### Bocado 200

| Tongue-and-groove panel with invisible-joint look | With milled, finished head | Covered with decorative film | MDF base board E1 | Suitable for humid rooms | Thickness: 12mm | Width: 200mm | Lengths: 1280 | 2050 | 2600 | 3300 | 4100mm



Shape 4085 | Decor




Off-white 4014 | Decor



Lounge Wood 4086 | Decor



Light acacia 4012 | Wood effect



Fineline white 4017 | Decor




White ash 4011 | Wood effect



Corona 4087 | Decor



Fineline cappuccino 4018 | Decor



Aluminium 4049 | Decor



Board black 4037 | Decor



Fineline mocha 4019 | Decor

#### SP 400

| Groove-Groove panel with integrated quick-installation

- tongue and attractive visible joint
- | Terracell-covered
- | Terragen base board
- | Suitable for humid rooms
- | Fixing by quick-installation tongue and countersunk head screws 3.0  $\times$  30mm
- | Thickness: 15mm
- | Width: 300mm
- | Length: 2600mm



White 4038 | Decor



Cream grey rustic oak 4082 | Wood effect




Rustic oak 4083 | Wood effect



Aluminium-Metallic 4080 | Imitation



White pine 4005 | Wood effect



Concrete 4045 | Imitation




Oak 4046 | Wood effect



Stainless steel metallic 4079 | Imitation



Gold metallic 4081 | Imitation



Steel metallic 4078 | Imitation



Rust metallic 4077 | Imitation

#### SP 300

- | Groove-groove panel
- |With milled, finished head
- | Covered with decorative or metallic film
- | MDF base board E1
- | Suitable for humid rooms
- | Thickness: 15mm
- | 3 widths in a box: 80 | 100 | 120mm
- | Length: 840mm

#### Real wood panels Madera



White ash 073 | lacquered



Canadian maple 027 | lacquered



Natural oak 052 | brushed | lacquered

#### EP 250

| Groove-groove round edge panel with loose, veneered tongues (visible joint or invisible joint possible)
| Real wood veneer with top-quality UV acrylic lacquer surface
| With milled, finished head
| Side edges covered with surface veneer
| Chipboard base board
| Symmetric veneer image with max. one centered veneer joint
| Thickness: 14mm
| Width: 250mm
| Lengths: 1250 | 2050 | 2600mm



Light birch 054 | lacquered



Beech 019 | lacquered



American cherry tree 014 | lacquered

#### Real wood panels Madera



White ash 073 | matt lacquered







Light pine stripe 046 | matt lacquered



Light Canadian maple 049 | matt lacquered

#### Real wood panels Madera



Light oak stripe 044 | matt lacquered



Beech 019 | matt lacquered

#### EP 200

- | Tongue-and-groove panel with invisible-joint look
- Real wood veneer with top-quality, matt UV acrylic lacquer surface
- | With milled, finished head
- | Lacquered edges
- | MDF base board E1
- | Selected veneer image with max. two veneer joints
- |Thickness: 11mm
- | Width: 197mm
- | Lengths: 1250 | 2050 | 2600mm



Natural oak 052 | brushed | matt lacquered



Walnut stripe 045 | matt lacquered




Duo Gloss White 4089 | Decor



Crush white 4065 | Decor



White vintage 4091 | Decor





Shape 4085 | Decor



Padena white 153 | Decor



White wave 4061 | Decor

Plain cream 159 | Decor



White Pine 4088 | Wood effect



Crush apricot 4066 | Decor

#### DP 250

- | Tongue-and-groove panel with invisible-joint look
- | With milled, finished head
- | Terracell covered
- | Terragen base board
- | Suitable for humid rooms
- | Blue Angel
- | Thickness: 12mm
- | Width: 250mm
- | Lengths: 1280 | 2050 | 2600 | 3300 | 4100mm



Corona 4087 | Decor



Light acacia 4012 | Wood effect



Duo Gloss White 4089 | Decor




High-gloss pine 4092 | Wood effect



White vintage 4091 | Decor



Renova white 168 | Decor



Fineline white 4017 | Decor



Padena white 153 | Decor



Delgado ash 167 | Wood effect



Crush apricot 4066 | Decor



Alabaster acacia 158 | Wood effect



Fineline cappuccino 4018 | Decor

#### DP 200

| Tongue-and-groove panel with invisible-joint look
| With milled, finished head
| Terracell covered
| Terragen base board
| Suitable for humid rooms
| Blue Angel
| Thickness: 12mm

| Width: 200mm

| Lengths: 1280 | 2050 | 2600 | 3300 | 4100mm

43

#### Decorative panels Terra



Classic white 087 | Wood effect




Polar white 079 | Wood effect



Maple woodlook 194 | Wood effect



Natural oak limed 012 | Wood effect



Fineline white 4017 | Decor



Pacific pine 096 | Wood effect



Oliva beech 174 | Wood effect

#### DP 150

- | Tongue-and-groove panel with visible joint | Terracell covered
- | Terragen base board
- | Suitable for humid rooms
- | Blue Angel
- | Thickness: 12mm
- | Width: 150mm
- | Lengths: 2200 | 2600 | 2900 | 3300 | 3700 | 4100 | 4450 | 4750 | 5200mm
- | Lengths: 2200 and 2600mm with lap joint

## Every day a masterpiece

We have been impressing with innovative products, practical system solutions and attractive designs for more than 80 years. We are constantly developing ourselves, our company and our range. As we know: you expect the best all the time. And that's what we want to give you.

#### | MEISTER is committed to its location.

We think internationally but remain a German company – 640 employees guarantee Made in Germany premium quality day in day out.

#### | MEISTER is a leading innovator.

Intelligent ideas make us the driving force behind the industry – over 200 patents and utility models are impressive evidence of this.

#### | MEISTER accepts responsibility for the environment.

We act sustainably in all areas - careful product selection protects resources and the climate.

#### | MEISTER stands for specialist retail.

We focus on reliable partnerships with specialist retail and specialist trade – our » 100% PRO Producer/Dealer/Craftsmen« network guarantees first-class products, professional advice and expert assembly.





© 2016 by MeisterWerke Schulte GmbH For reasons of printing technology, colours and structures may vary from the reproductions shown here. We reserve the right to make changes. No responsibility is assumed for errors.

MEISTER – a brand of MeisterWerke Schulte GmbH Johannes-Schulte-Allee 5 | 59602 Rüthen-Meiste | GERMANY Phone + 49 2952 816-0 | Fax + 49 2952 816-66 | www.meister.com